



Allingham.

The striking feature of this classical style is the beautiful teardrop arm shape. The polished wooden legs and metal stud line finish complete the stunning effect.

- Seasoned solid beech hardwood frame harvested from a managed renewable source.
- Traditional dowelled and glued jointing with additional screwed corner strengthening blocks.
- Seat suspension of tensioned and linked metal serpentine springs.
- Metal serpentine springing on the back and arms with flame retardant polyester foam padding.
- Seat cushion fillers of high resilient, flame retardant polyester foam with a fibre top surface pad.
- Seat cushions finished with piping edge detail.
- Hand upholstered from full hides with traditional pleating held by both string and prong button fastenings.
- Finished detail of individual hand tacked metal studs.
- Turned, stained and polished hardwood legs.



Seat width (armchair): 54cm (21"), Seat width (1.5 seater): 86cm (34"), Seat width (2 seater): 108cm (43"), Seat width (3 seater): 143cm (56"), Seat width (4 seater): 191cm (75") Seat height: 52cm (20"), Seat depth: 58cm (23")







AUSTEN

Austen.


A Chesterfield in overall shape, but made without the deep buttoning for people who prefer a plain finish.


- Seasoned solid beech hardwood frame harvested from a managed renewable source.
- Traditional dowelled and glued jointing with additional screwed corner strengthening blocks.
- Seat suspension of tensioned and linked metal serpentine springs.
- Flame retardant polyester foam padding on arms and back.
- Seat cushion fillers of high resilient, flame retardant polyester foam with a fibre top surface pad.
- Seat cushions finished with piping edge detail.
- Hand upholstered from full hides incorporating piped finishing detail.
- Stained and polished solid wooden bun feet.





Seat width (armchair): 47cm (19"), Seat width (1.5 seater): 77cm (30"), Seat width (2 seater): 99cm (39"), Seat width (3 seater): 132cm (52"), Seat width (4 seater): 181cm (71") Seat height: 56cm (22"), Seat depth: 58cm (23")





BLAKE

P6

Blake.

An elegant compact style with a curved deep buttoned shape, polished wooden legs and metal stud detail.

- Seasoned solid beech hardwood frame harvested from a managed renewable source.
- Traditional dowelled and glued jointing with additional screwed corner strengthening blocks.
- Seat suspension of tensioned and interwoven elastabelt web.
- Flame retardant polyester foam padding on arms and back.
- Seat cushion fillers of high resilient, flame retardant polyester foam with a fibre top surface pad.
- Seat cushions finished with piping edge detail.
- Hand upholstered from full hides with traditional pleating held by prong button fastenings.
- Finished detail of individual hand tacked metal studs.
- Stained and polished solid wooden legs.





Seat width (armchair): 38cm (15"), Seat width (2 seater): 97cm (38") Seat height: 55cm (22"), Seat depth: 55cm (22")





Blanchard.

An elegant compact style with a curved deep buttoned shape and metal stud detail.

- Seasoned solid beech hardwood frame harvested from a managed renewable source.
- Traditional dowelled and glued jointing with additional screwed corner strengthening blocks.
- Seat suspension of traditional metal coil sprung unit.
- Flame retardant polyester foam padding on arms, seat and back.
- Deep buttoned and traditionally pleated fixed seat.
- Hand upholstered from full hides with traditional pleating held by both string and prong button fastenings.
- Finished detail of individual hand tacked metal studs.
- Stained and polished solid wooden bun feet.





Seat width (armchair): 48cm (19"), Seat width (1.5 seater): 75cm (30"), Seat width (2 seater): 102cm (40"), Seat width (3 seater): 133cm (52"), Seat width (4 seater): 179cm (70") Seat height: 44cm (17"), Seat depth: 53cm (21")







Byron.

The original English high back style demonstrating scroll shaped wings and cutaway arms, all supported on polished Queen Anne wooden legs.


- Seasoned solid beech hardwood frame harvested from a managed renewable source.
- Traditional dowelled and glued jointing with additional screwed corner strengthening blocks.
- Seat suspension of tensioned and interwoven elastabelt web.
- Flame retardant polyester foam padding on arms and back.
- Seat cushion fillers of high resilient, flame retardant polyester foam.
- Seat cushions finished with piping edge detail.
- Hand upholstered from full hides with traditional pleating held by prong button fastenings.
- Finished detail of individual hand tacked metal studs.
- Stained and polished solid hardwood Queen Anne style legs.



Seat width (wing chair): 48cm (19"), Seat width (1.5 seater): 70cm (28"), Seat width (2 seater): 99cm (39"), Seat width (3 seater): 147cm (58" Seat height: 52cm (20"), Seat depth: 55cm (22")

Byron 3 seater sofa and chair are upholstered in Antique Autumn Tar

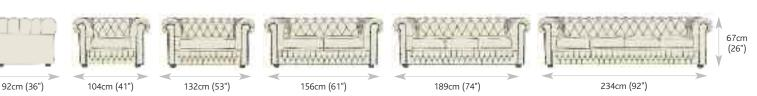




Chesterfield.

The original Chesterfield shape with deep buttoned arms, back and front border. Scroll fronted arms and individual seat cushions.

- Seasoned solid beech hardwood frame harvested from a managed renewable source.
- Traditional dowelled and glued jointing with additional screwed corner strengthening blocks.
- Seat suspension of tensioned and interwoven elastabelt web.
- Flame retardant polyester foam padding on arms and back.
- Seat cushion fillers of high resilient, flame retardant polyester foam.
- Seat cushions finished with piping edge detail.
- Hand upholstered from full hides with traditional pleating held by both string and prong button fastenings.
- Finished detail of individual hand tacked metal studs.
- Stained and polished solid wooden bun feet.



Seat width (armchair): 47cm (19"), Seat width (1.5 seater): 75cm (30"), Seat width (2 seater): 99cm (39"), Seat width (3 seater): 132cm (52"), Seat width (4 seater): 177cm (70") Seat height: 43cm (17"), Seat depth: 61cm (24")





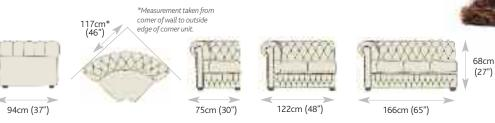




Chesterfield Corner Sofa.


A traditional Chesterfield sofa offered with several size options for the opportunity to furnish a corner shape.

- Seasoned solid beech hardwood frame harvested from a managed renewable source.
- Traditional dowelled and glued jointing with additional screwed corner strengthening blocks.
- Seat suspension of tensioned and interwoven elastabelt web.
- Flame retardant polyester foam padding on arms and back.
- Seat cushion fillers of high resilient, flame retardant polyester foam.
- Seat cushions finished with piping edge detail.
- Hand upholstered from full hides with traditional pleating held by both string and prong button fastenings.
- Finished detail of individual hand tacked metal studs.
- Stained and polished solid wooden bun feet.



Seat width (1 seater): 47cm (19"), Seat width (2 seater): 94cm (37"), Seat width (3 seater): 136cm (54") Seat height: 43cm (17"), Seat depth: 61cm (24")

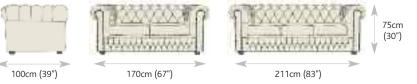




Chesterfield Sofa Bed.

Our popular traditional Chesterfield with the addition of a robust bed settee mechanism and mattress suitable for everyday use.

- Seasoned solid beech hardwood frame harvested from a managed renewable source.
- Traditional dowelled and glued jointing with additional screwed corner strengthening blocks.
- Seat suspension of tensioned high quality tubular construction two fold metal bed settee action with 13cm fully coil sprung mattress.
- Flame retardant polyester foam padding on arms and back.
- Seat cushion fillers of high resilient, flame retardant polyester foam.
- Seat cushions finished with piping edge detail.
- Hand upholstered from full hides with traditional pleating held by both string and prong button fastenings.
- Finished detail of individual hand tacked metal studs.
- Stained and polished solid wooden bun feet.



Seat width (2 seater): 112cm (44"), Seat width (3 seater): 153cm (60") Depth closed: 100cm (39"), Depth open: 232cm (91") Mattress width (2 seater): 90cm (35"), Mattress width (3 seater): 133cm (52") Seat height: 49cm (19"), Seat depth: 63cm (25")









Conway.

A traditional Chesterfield shape but without the metal stud lines and double button border for those who prefer a plainer finish.

- Seasoned solid beech hardwood frame harvested from a managed renewable source. •
- Traditional dowelled and glued jointing with additional screwed corner strengthening blocks. ٠
- Seat suspension of tensioned and linked metal serpentine springs. •
- Flame retardant polyester foam padding on arms and back. •
- Seat cushion fillers of high resilient, flame retardant polyester foam. •
- Hand upholstered from full hides with traditional pleating held by both • string and prong button fastenings.
- Twin needle sewing detail along cushion edges. •
- Stained and polished solid wooden bun feet. •





Seat width (armchair): 47cm (19"), Seat width (1.5 seater): 77cm (30"), Seat width (2 seater): 99cm (39"), Seat width (3 seater): 133cm (52"), Seat width (4 seater): 181cm (7 Seat height: 45cm (18"), Seat depth: 59cm (23"





Cromwell.

A large Chesterfield design, constructed in the old traditional way. Fully deep buttoned arms, back and seat.

- Seasoned solid beech hardwood frame harvested from a managed renewable source.
- Traditional dowelled and glued jointing with additional screwed corner strengthening blocks.
- Traditional steel coil sprung seat suspension unit and metal serpentine springing on arms and back.
- Flame retardant polyester foam padding on arms, back and seat with fibre overlay
- Hand upholstered from full hides with traditional pleating held by both string and prong button fastenings.
- Finished detail of individual hand tacked metal studs.
- Stained and polished solid wooden bun feet.





Seat width (armchair): 47cm (19"), Seat width (1.5 seater): 76cm (30"), Seat width (2 seater): 111cm (44"), Seat width (3 seater): 141cm (56"), Seat width (4 seater): 197cm (78" Seat height: 49cm (19"), Seat depth: 59cm (23")







DARW

Darwin.

A regal looking high back chair with wrap around upholstery to the wings and a sturdy wooden "H" shape underframe.

- Seasoned solid beech hardwood frame harvested from a managed renewable source.
- Traditional dowelled and glued jointing with additional screwed corner strengthening blocks.
- Seat suspension of tensioned and interwoven elastabelt web.
- Flame retardant polyester foam padding on arms and back.
- Seat cushion fillers of high resilient, flame retardant polyester foam.
- Seat cushions finished with piping edge detail.
- Hand upholstered from full hides with traditional pleating held by both string and prong button fastenings.
- Finished detail of individual hand tacked metal studs.
- Stained and polished solid hardwood "H" under frame and legs.





Seat width (wing chair): 43cm (17"), Seat width (1.5 seater): 65cm (26"), Seat width (2 seater): 94cm (37"), Seat width (3 seater): 140cm (55" Seat height: 50cm (20"), Seat depth: 53cm (21"

Darwin 3 seater sofa and chair are upholstered in Antique Olive





Drake.

The Chesterfield basic shape, but lower in the seat and more generous in dimensions. A comfortable contemporary lounger.

- Seasoned solid beech hardwood frame harvested from a managed renewable source.
- Traditional dowelled and glued jointing with additional screwed corner strengthening blocks.
- Traditional steel coil sprung seat suspension unit and metal serpentine springing on arms and back.
- Flame retardant polyester foam padding on arms, back and seat with fibre overlay.
- Hand upholstered from full hides with traditional pleating held by both string and prong button fastenings.
- Stained and polished solid wooden feet.

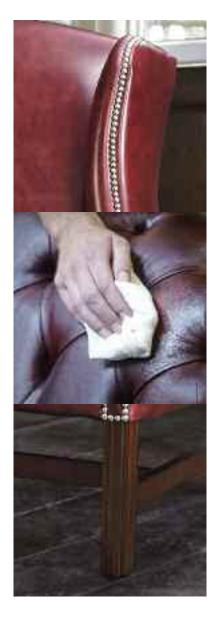




Seat width (armchair): 46cm (18"), Seat width (1.5 seater): 80cm (31"), Seat width (2 seater): 110cm (43"), Seat width (3 seater): 142cm (56"), Seat width (4 seater): 202cm (80", Seat height: 43cm (17"), Seat depth: 65cm (26", Seat height: 43cm (17"), Seat height: 65cm (26", Seat height: 65cm (26', Seat height: 65cm





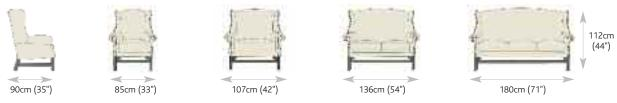


Drummond.

A comfortable chair to grace any room. A traditional construction, but with a plainer design.


- Seasoned solid beech hardwood frame harvested from a managed renewable source.
- Traditional dowelled and glued jointing with additional screwed corner strengthening blocks.
- Seat suspension of tensioned and interwoven elastabelt web.
- Flame retardant polyester foam padding on arms and back.
- Seat cushion fillers of high resilient, flame retardant polyester foam with a fibre top surface pad.
- Seat cushions finished with piping edge detail.
- Hand upholstered from full hides and finishing detail of individual hand tacked metal studs.
- Stained and polished solid wood "H" under frame and legs.





Seat width (wing chair): 45cm (18"), Seat width (1.5 seater): 77cm (30"), Seat width (2 seater): 96cm (38"), Seat width (3 seater): 140cm (55") Seat height: 50cm (20"), Seat depth: 54cm (21")






Fleming.

A traditional Chesterfield shape and construction, but specifically designed to a more modest size for where space is at a premium.

- Seasoned solid beech hardwood frame harvested from a managed renewable source.
- Traditional dowelled and glued jointing with additional screwed corner strengthening blocks.
- Seat suspension of tensioned and interwoven elastabelt web.
- Flame retardant polyester foam padding on arms and back.
- Seat cushion fillers of high resilient, flame retardant polyester foam.
- Seat cushions finished with piping edge detail.
- Hand upholstered from full hides with traditional pleating held by both string and prong button fastenings.
- Finished detail of individual hand tacked metal studs.
- Stained and polished solid wooden bun feet.





Seat width (armchair): 40cm (16"), Seat width (1.5 seater): 68cm (27"), Seat width (2 seater): 93cm (37"), Seat width (3 seater): 123cm (48"), Seat width (4 seater): 169cm (67") Seat height: 45cm (18"), Seat depth: 59cm (23")







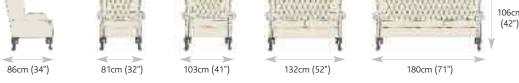


Gladstone.

The classic high back chair with button back and plain wings and arms. The beautifully shaped wooden Queen Anne legs complete the elegant look.

- Seasoned solid beech hardwood frame harvested from a managed renewable source.
- Traditional dowelled and glued jointing with additional screwed corner strengthening blocks.
- Seat suspension of tensioned and interwoven elastabelt web.
- Flame retardant polyester foam padding on arms and back.
- Seat cushion fillers of high resilient, flame retardant polyester foam.
- Seat cushions finished with piping edge detail.
- Hand upholstered from full hides with traditional pleating held by prong button fastenings.
 Finished detail of individual hand tacked metal studs.
- Stained and polished solid hardwood Queen Anne style legs.





Seat width (wing chair): 48cm (19"), Seat width (1.5 seater): 70cm (28"), Seat width (2 seater): 99cm (39"), Seat width (3 seater): 147cm (58") Seat height: 51cm (20"), Seat depth: 55cm (22")

Gladstone 3 seater sofa and chair are upholstered in Antique Brown



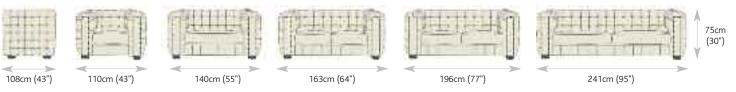






The traditional diamond pleating arrangement has been replaced on this style with a more contemporary square shape. The deep buttoning is continued on the outsides to complete this eyecatching effect.

- Seasoned solid beech hardwood frame harvested from a managed renewable source.
- Traditional dowelled and glued jointing with additional screwed corner strengthening blocks.
- Seat suspension of tensioned and linked metal serpentine springs.
- Flame retardant polyester foam padding on arms and back.
- Seat cushion fillers of high resilient, flame retardant polyester foam.
- Seat cushions finished with piping edge detail.
- Hand upholstered from full hides with traditional pleating held by prong button fastenings.
- Finished detail of individual hand tacked metal studs.
- Stained and polished solid wooden bun feet.



Seat width (armchair): 52cm (20"), Seat width (1.5 seater): 82cm (32"), Seat width (2 seater): 105cm (41"), Seat width (3 seater): 136cm (54"), Seat width (4 seater): 191cm (75") Seat height: 47cm (19"), Seat depth: 61cm (24")



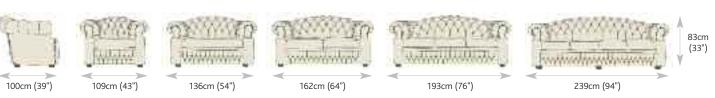




Lawrence.

The Lawrence is made as a traditional Chesterfield style, but with the additional features of an elegant curved back and cut away fronts to the arms.

- Seasoned solid beech hardwood frame harvested from a managed renewable source.
- Traditional dowelled and glued jointing with additional screwed corner strengthening blocks.
- Seat suspension of tensioned and interwoven elastabelt web.
- Flame retardant polyester foam padding on arms and back.
- Seat cushion fillers of high resilient, flame retardant polyester foam.
- Seat cushions finished with piping edge detail.
- Hand upholstered from full hides with traditional pleating held by both string and prong button fastenings.
- Finished detail of individual hand tacked metal studs.
- Stained and polished solid wooden bun feet.




Seat width (armchair): 49cm (19"), Seat width (1.5 seater): 76cm (30"), Seat width (2 seater): 102cm (40"), Seat width (3 seater): 133cm (52"), Seat width (4 seater): 179cm (70" Seat height: 46cm (18"), Seat depth: 57cm (22")









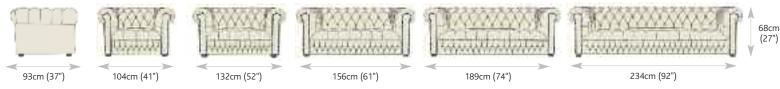
LINWOOD P36

Linwood.

Our most popular Chesterfield shape, but with the addition of a sprung and deep buttoned seat.

- Seasoned solid beech hardwood frame harvested from a managed renewable source.
- Traditional dowelled and glued jointing with additional screwed corner strengthening blocks.
- Suspension of a traditional steel coil sprung seat unit.
- Flame retardant polyester foam padding on arms, seat and back.
- Deep buttoned and traditionally pleated fixed seat.
- Hand upholstered from full hides with traditional pleating held by both string and prong button fastenings.
- Finished detail of individual hand tacked metal studs.
- Stained and polished solid wooden bun feet.





Seat width (armchair): 47cm (19"), Seat width (1.5 seater): 75cm (30"), Seat width (2 seater): 99cm (39"), Seat width (3 seater): 131cm (52"), Seat width (4 seater): 177cm (70") Seat height: 43cm (17"), Seat depth: 59cm (23")







Montgomery.

The regal appearance of our ever popular Wordsworth style, but with the addition of a sprung and deep buttoned seat.

- Seasoned solid beech hardwood frame harvested from a managed renewable source. •
- Traditional dowelled and glued jointing with additional screwed corner strengthening blocks.
- Seat suspension of a traditional steel coil sprung seat unit. •
- Flame retardant polyester foam padding on arms, seat and back.
- Deep buttoned and traditionally pleated fixed seat.
- Hand upholstered from full hides with traditional pleating held by both string and prong button fastenings.
- Finished detail of individual hand tacked metal studs
- Turned, stained and polished solid hardwood legs.





Seat width (armchair): 46cm (18"), Seat width (1.5 seater): 76cm (30"), Seat width (2 seater): 112cm (44"), Seat width (3 seater): 143cm (56"), Seat width (4 seater): 189cm (74' Seat height: 48cm (19"), Seat depth: 57cm (22"





Nelson.

Beautiful teardrop shaped arm facings, elegant turned wooden legs and deep buttoning to back, arms and seat.

- Seasoned solid beech hardwood frame harvested from a managed renewable source.
- Traditional dowelled and glued jointing with additional screwed corner strengthening blocks.
- Seat suspension of a traditional steel coil sprung seat unit.
- Flame retardant polyester foam padding on arms, seat and back.
- Deep buttoned and traditionally pleated fixed seat.
- Hand upholstered from full hides with traditional pleating held by both string and prong button fastenings.
- Finished detail of individual hand tacked metal studs
- Turned, stained and polished solid hardwood legs.





Seat width (armchair): 54cm (21"), Seat width (1.5 seater): 84cm (33"), Seat width (2 seater): 108cm (43"), Seat width (3 seater): 143cm (56"), Seat width (4 seater): 188cm (74") Seat height: 48cm (19"), Seat depth: 57cm (22")







Raleigh.

One of our larger Chesterfield shapes created to make a statement with its soft two cushion finish and bold wooden turned legs.

- Seasoned solid beech hardwood frame harvested from a managed renewable source.
- Traditional dowelled and glued jointing with additional screwed corner strengthening blocks.
- Seat suspension of tensioned and linked metal serpentine springs.
- Flame retardant polyester foam padding on arms and back.
- Seat cushion fillers of high resilient, flame retardant polyester foam with a fibre top surface pad.
- Seat cushions finished with piping edge detail.
- Hand upholstered from full hides with traditional pleating held by both string and prong button fastenings.
- Front facing combination of piping and individual hand tacked metal studs.
- Turned, stained and polished solid hardwood legs.





Seat width (armchair): 46cm (18"), Seat width (1.5 seater): 75cm (30"), Seat width (2 seater): 109cm (43"), Seat width (3 seater): 140cm (55"), Seat width (4 seater): 196cm (77") Seat height: 53cm (21"), Seat depth: 60cm (24")



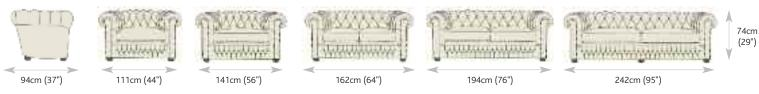




Shackleton.

Slightly higher in the back than the standard Chesterfield and with a soft two cushion seat.

- Seasoned solid beech hardwood frame harvested from a managed renewable source.
- Traditional dowelled and glued jointing with additional screwed corner strengthening blocks.
- Seat suspension of tensioned and interwoven elasabelt web.
- Flame retardant polyester foam padding on arms and back.
- Seat cushion fillers of high resilient, flame retardant polyester foam with a fibre top surface pad.
- Twin needle sewing detail along cushion edges.
- Hand upholstered from full hides with traditional pleating held by both string and prong button fastenings.
- Finished detail of individual hand tacked metal studs.
- Stained and polished solid wooden bun feet.



Seat width (armchair): 47cm (19"), Seat width (1.5 seater): 77cm (30"), Seat width (2 seater): 99cm (39"), Seat width (3 seater): 133cm (52"), Seat width (4 seater): 181cm (71") Seat height: 50cm (20"), Seat depth: 56cm (22")







Shakespeare.


Designed to be large, soft and comfortable, the Shakespeare retains the traditional buttoned back and arms, but with softer seats and a plainer finish.

- Seasoned solid beech hardwood frame harvested from a managed renewable source.
- Traditional dowelled and glued jointing with additional screwed corner strengthening blocks.
- Seat suspension of a traditional steel coil sprung seat unit.
- Flame retardant polyester foam padding on arms and back with a soft fibre overlay.
- Seat filling of soft Dacron fibre.
- Twin needle sewing detail along cushion edges.
- Hand upholstered from full hides with traditional pleating held by both string and prong button fastenings.
- Stained and polished solid wooden bun feet.



Seat width (armchair): 45cm (18"), Seat width (1.5 seater): 80cm (31"), Seat width (2 seater): 110cm (43"), Seat width (3 seater): 150cm (59"), Seat width (4 seater): 210cm (83" Seat height: 54cm (21"), Seat depth: 59cm (23")





WADE

P48

Wade.

A buttoned seat version of our classic Gladstone style.

- Seasoned solid beech hardwood frame harvested from a managed renewable source.
- Traditional dowelled and glued jointing with additional screwed corner strengthening blocks.
- Seat suspension of a traditional steel coil sprung seat unit.
- Flame retardant polyester foam padding on arms, seat and back.
- Deep buttoned and traditionally pleated fixed seat.
- Hand upholstered from full hides with traditional pleating held by prong button fastenings.
- Finished detail of individual hand tacked metal studs.
- Stained and polished solid wood Queen Anne style legs.



Seat width (wing chair): 47cm (19"), Seat width (1.5 seater): 69cm (27"), Seat width (2 seater): 99cm (39"), Seat width (3 seater): 147cm (58" Seat height: 48cm (19"), Seat depth: 55cm (22")





Wordsworth.

The beautiful flared arms and the elegant wooden legs give this style a regal appearance.

- Seasoned solid beech hardwood frame harvested from a managed renewable source. •
- Traditional dowelled and glued jointing with additional screwed corner strengthening blocks.
- Seat suspension of tensioned and linked metal serpentine springs. •
- Flame retardant polyester foam padding on arms and back. •
- Seat cushion fillers of high resilient, flame retardant polyester foam with a • fibre top surface pad.
- Seat cushions finished with piping edge detail.
- Hand upholstered from full hides with traditional pleating held by both string and prong button fastenings.
- Finished detail of individual hand tacked metal studs.

• Turned, stained and polished solid hardwood legs.



Seat width (armchair): 46cm (18"), Seat width (1.5 seater): 76cm (30"), Seat width (2 seater): 112cm (44"), Seat width (3 seater): 143cm (56"), Seat width (4 seater): 189cm (74" Seat height: 54cm (21"). Seat depth: 59cm (23")



Occasional Furniture.



Chaucer Chair

An attractive occasional chair with deep buttoned back, plain seat and polished wooden legs.

Overall dimensions: width 65 cm, height 106 cm, depth 78 cm Seat: width 43 cm, height 43 cm, depth 46 cm



Newton Chair

Sweeping polished wooden frame with traditional deep buttoned upholstery and metal stud detail.

Overall dimensions: width 58 cm, height 89 cm, depth 95 cm Seat: width 48 cm, height 34 cm, depth 44 cm



Gainsborough Swivel Chair

An executive desk chair with a polished wooden frame and a buttoned seat and back. The seat has a swivel and tilt action with an adjustable height.

Overall dimensions: width 61 cm, height 95-101 cm, depth 67 cm Seat: width 47 cm, height 47-53 cm, depth 46 cm





Thorpe Chair

The elegant design of the Slipper chair, but with additional curved base frame to provide a rocking action.

Overall dimensions: width 58 cm, height 91 cm, depth 95 cm Seat: width 48 cm, height 36 cm, depth 44 cm



Gainsborough Chair

An old English classical chair with buttoned back and seat suitable for both home and office.

Overall dimensions: width 60 cm, height 100 cm, depth 63 cm Seat: width 47 cm, height 48 cm, depth 45 cm





Occasional Furniture.



Captains Chair

An occasional chair featuring turned polished wood spindles and deep buttoned upholstery on seat and back.

Overall dimensions: width 62 cm, height 87 cm, depth 63 cm Seat: width 50 cm, height 49 cm, depth 50 cm





Captain's Swivel Chair

An occasional swivel chair featuring turned polished wood spindles and deep buttoned upholstery on seat and back. The seat is adjustable for both height and tilt

Overall dimensions: width 63 cm, height 80-86 cm, depth 63 cm Seat: width 50 cm, height 44-50 cm, depth 50 cm



A small occasional chair with a comfortable, fully buttoned wrap around shape. Suitable for both home and office.

Overall dimensions: width 76 cm, height 71 cm, depth 73 cm Seat: width 43 cm, height 52 cm, depth 55 cm



Blythe Chair

An occasional chair with polished wooden legs and plain upholstery

Overall dimensions: width 68 cm, height 74 cm, depth 70 cm Seat: width 41 cm, height 40 cm, depth 45 cm



Directors Chair

An executive desk chair with a fully buttoned wrap around shape. The seat has a swivel and tilt action with an adjustable height

Overall dimensions: width 75 cm, height 110-116 cm, depth 80 cm Seat: width 42 cm, height 46-52 cm, depth 55 cm





Occasional Furniture.



Cromwell Footstool

A beautiful square Pouffe stool with deep buttoned sides and top finished with polished wooden bun feet.

Overall dimensions: width 70 cm, height 39 cm, depth 70 cm



Linley Footstool

A polished wooden frame occasional stool with deep buttoned top.

Overall dimensions: width 47 cm, height 44 cm, depth 47 cm





Wordsworth Footstool

A gently curving, deep buttoned stool with metal stud line detail and turned wooden legs.

Overall dimensions: width 84 cm, height 36 cm, depth 53 cm



Dryden Footstool

A beautiful curved saddle shaped wooden frame with deep buttoned upholstery top.

Overall dimensions: width 71 cm, height 39 cm, depth 43 cm



The original classic design footstool with deep buttoned top and Queen Anne style legs.

Overall dimensions: width 54 cm, height 33 cm, depth 42 cm



Darwin Footstool

A traditional stool with fluted wooden legs and upholstered top.

Overall dimensions: width 55 cm, height 33 cm, depth 42 cm



Bradbury Pouffe Box

A stool and storage box combined. Deep buttoned upholstery on all sides and top.

Overall dimensions: width 50 cm, height 35 cm, depth 50 cm



Bradbury Pouffe Table

A square occasional low table with inset glass top and buttoned upholstered sides.

Overall dimensions: width 67 cm, height 42 cm, depth 67 cm







Irving Pouffe Table

A square low table with plain upholstery and inset glass top.

Overall dimensions: width 67 cm, height 42 cm, depth 67 cm





www.englishchesterfieldcompany.com